
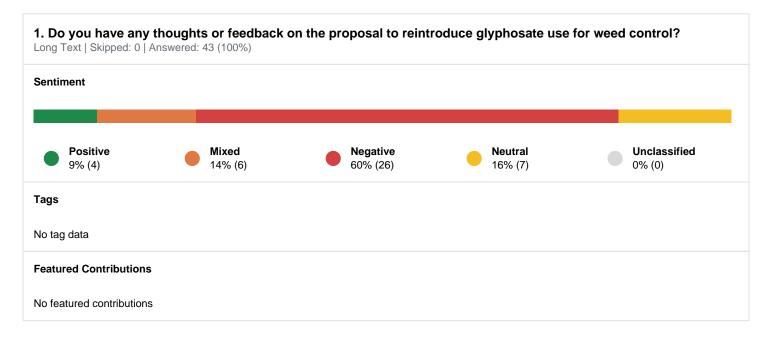
Have Your Say Port Phillip

Report Type: Form Results Summary Date Range: 07-05-2023 - 28-05-2023 Exported: 07-06-2023 14:04:58



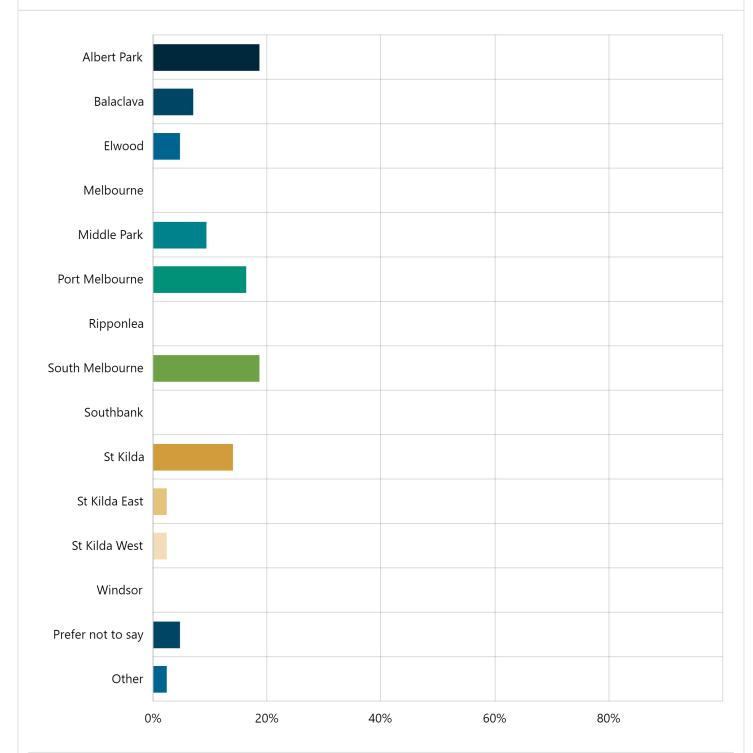
Contribution Summary





2. What is your residential suburb?

Select Box | Skipped: 0 | Answered: 43 (100%)



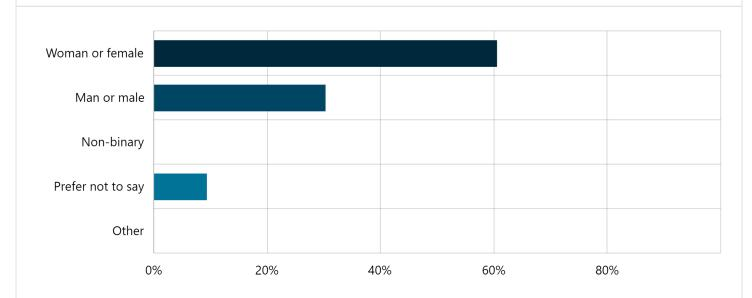
Answer choices	Percent	Count
Albert Park	18.60%	8
Balaclava	6.98%	3
Elwood	4.65%	2
Melbourne	0%	0



Middle Park	9.30%	4
Port Melbourne	16.28%	7
Ripponlea	0%	0
South Melbourne	18.60%	8
Southbank	0%	0
St Kilda	13.95%	6
St Kilda East	2.33%	1
St Kilda West	2.33%	1
Windsor	0%	0
Prefer not to say	4.65%	2
Other	2.33%	1
Total	100.00%	43



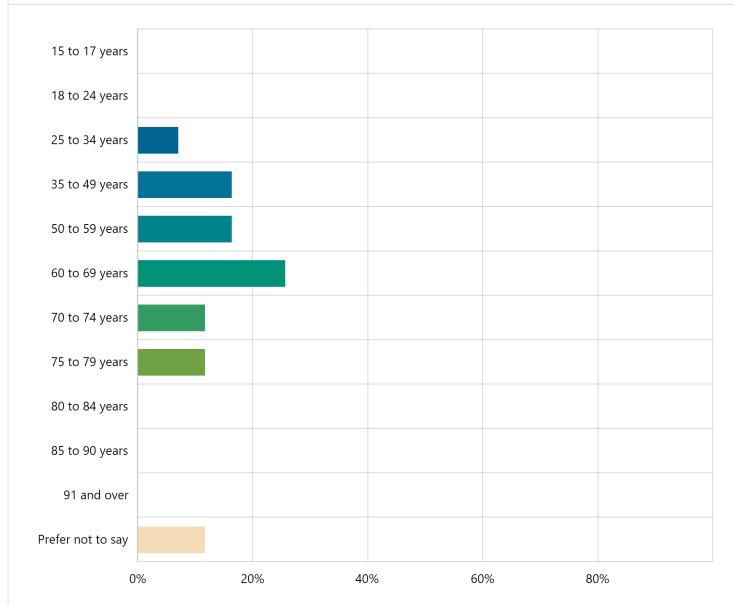
3. Which gender do you identify with? Select Box | Skipped: 0 | Answered: 43 (100%)



Answer choices	Percent	Count
Woman or female	60.47%	26
Man or male	30.23%	13
Non-binary	0%	0
Prefer not to say	9.30%	4
Other	0%	0
Total	100.00%	43

4. Please indicate your age group.

Select Box | Skipped: 0 | Answered: 43 (100%)



Answer choices	Percent	Count
15 to 17 years	0%	0
18 to 24 years	0%	0
25 to 34 years	6.98%	3
35 to 49 years	16.28%	7
50 to 59 years	16.28%	7
60 to 69 years	25.58%	11
70 to 74 years	11.63%	5
75 to 79 years	11.63%	5



80 to 84 years	0%	0
85 to 90 years	0%	0
91 and over	0%	0
Prefer not to say	11.63%	5
Total	100.00%	43

